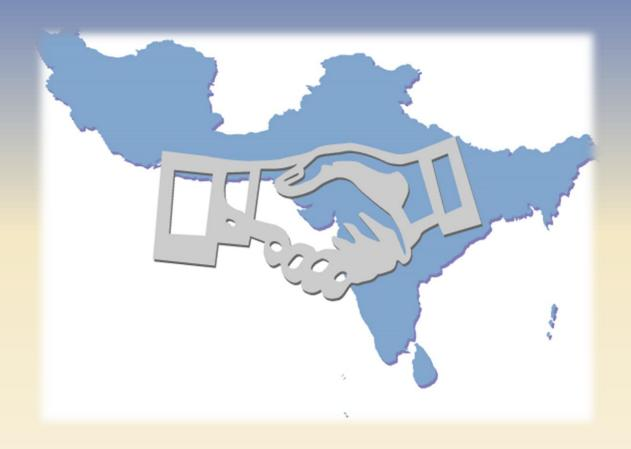
The Malé Declaration



Monitoring and Data reporting 2008





Monitoring and Data reporting under Phase III

Content

Monitoring Stations

- Monitoring Site
- Site Audit

Data reporting status

- Status of Monitoring
- Data Quality
- Result

Revised Technical manual

- Background
- Six volumes





Monitoring sites under Phase III

Country	Monitoring station (total 15 stations)					
Bangladesh	1. Kulna					
Bhutan	 Gelephu, (near to India boarder) Thimphu 					
India	 Port Canning Dawki in Meghalaya (bordering Bangaldesh) Lakshadweep islands Pathankot in Punjab (near Pakistan boarder) Dara 					
Iran	 Chamsari (Ilam province) Zahedan (near to the city) 					
Maldives	1. Hanimaahu					
Nepal	1. Rampur					
Pakistan	1. Bahaal Nagar					
Sri Lanka	 Dutuwewa Haton place in the Central Province 					





Monitoring sites under Phase III

Status of New monitoring site

Equipment installation

- **Bhutan**
- >- Iran
- > Sri Lanka





Temperature



Wind monitor





Passive sampler



Whether station for Iran



New bulk collector



Wet only collector





Monitoring sites under Phase III

Site Audit

Bhutan	Gelephu	16-17 September 2006
Bangladesh	Kulna	4-5 May 2007
Nepal	Rampur	10-11 May 2007
Sri Lanka	Mihintale	13-14 June 2007
Maldives	Hanimaadhu	4-5 October 2007
Iran	Chamsari	22-27 June 2008
Pakistan	Bahawal Nagar	August 2008
India	Port Canning	September 2008





Status of Monitoring under Phase III

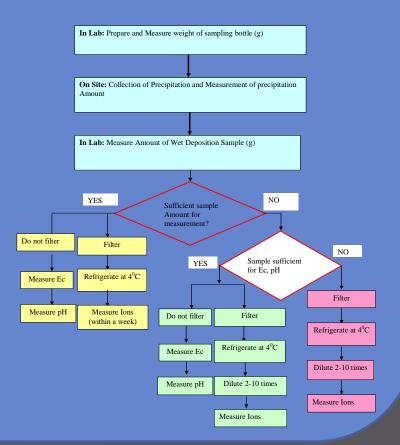
- 1. Wet Deposition Monitoring,
- 2. Dry Monitoring, and
- 3. Collection of Meteorological data



All countries report Wet monitoring data

Note: India and Maldives wet data (not in data analysis report

A flow chart for sampling and analysis of the wet deposition samples







Wet deposition monitoring under Phase III

Table 2-2 Sampling Frequency for Wet Deposition Monitoring using Wet only and Bulk collector

S No	Country	Name of site	Characteristics of sites	Sampling Interval	Sampling Months
1	Bangladesh	Kaikhali Forest station, Shamnagar, Satkhira	Remote	Daily	2004: Jul, Oct 2005: Aug, Sep, Oct 2006: Apr, Jun 2007: May, Jul, Aug
2	Bhutan	Bhur, Gelephu	Remote	Daily	2003: Jul, Aug, Sep, Dec 2004: Jan, Feb, Aug, Dec
3.	India	Port Canning	Rural	Random	2005: Oct 2006: April, July, Aug 2007: May, June, July, Sept
4	Iran	Chamsari, Ilam	Remote	Weekly	2004: Nov, Dec 2005: Jan, Nov, Dec 2006: Jan, Feb, Oct, Nov, Dec 2007: Jan, Feb
5	Sri Lanka	Dutuwewa	Remote	Weekly	2003: Nov, Dec 2004: Jan to Jul
6	Nepal	Rampur	Rural	Monthly	2006: Jul to Dec 2007: Jan to Aug
7	Pakistan	PBO Bahawal Nagar	Rural	Monthly	2007: all months (EC, pH only) 2008:Jan
8	Maldives	MCOH, Hanimaadhu	Remote	Monthly	2005: Jun, Jul, Aug, Sept, Dec 2006: Jan, July, Aug, Sept, Oct, Nov, Dec 2007: Jan





Dry Monitoring under Phase III

- a) High Volume Samplers (HVS) (PM10 and SPM)
- b) Diffusive (Passive) sampler (SO₂, NO₂ and Ozone)

S.No	Method	Duration/Frequency	Parameters
	Diffuse(Passiv	Monthly composite	Concentration
1	e) Sampling		of SO ₂ ,
			NO ₂ ,and O ₃
	Air	24hr composite(consisting	Concentration
	concentration	of two samples – 9am to	of PM ₁₀ ,
2	Sampling(Usin	9pm and 9pm to 9am)To be	NRSPM,
2	g High Volume	carried out for 10days in a	TSPM
	samplers)	month between 5th and 25th	
		of each month	1



Need consistent exposure in monitoring of Passive samplers

No HVS data from Bangladesh, Bhutan and Sri Lanka







Meteorology data under Phase III

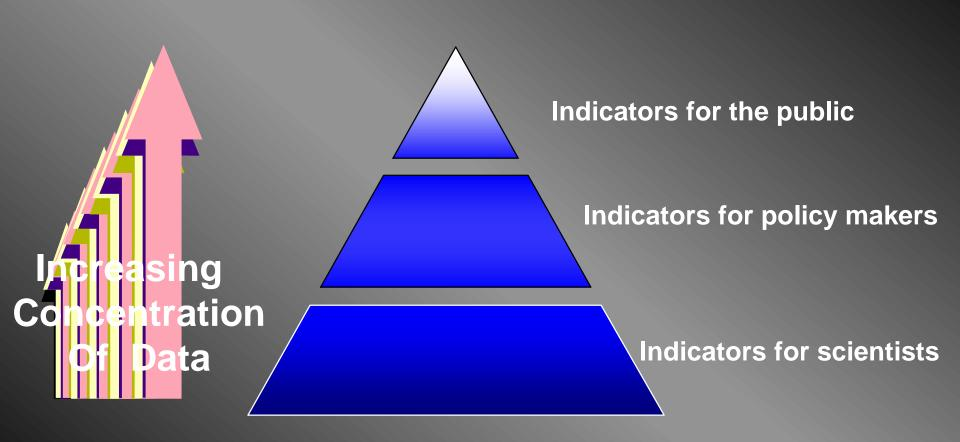
Meteorological Data Received

S No	Country	Met. Station	Year	Available wind Data
1	D 1 - 1 1	V-1	2007	Sep, May, Jul, Dec, Aug
1	Bangladesh	Kulna	2008	May, Apr
2	Bhutan	Gelephu		NA
3	India	Port Canning		2004,2005,2006,2007, 2008 (Jan- Mar)
4	Iran	Chamsari		2004,2005,2006 Annual Avgs
5	Maldives	Hanimaadhu		NA
6	Nepal	Rampur		NA
7	7 Pakistan	Bahawal	2007	Apr - Dec
	r akistali	Nagar	2008	Jan, Feb, Apr, Jun, May
8	Sri Lanka	Dutuwewa		NA

NA: Not available



DATA, INFORMATION & INDICATORS RELATIONSHIP



Total Quantity of Information



Result of the data under Phase III

Parameter	Banglades h	Bhutan	India	Iran	Maldives	Nepal	Pakistan	Sri Lanka
TSP	No	Yes	Yes	Yes	No	Yes	Yes	No
PM ₁₀	No	Yes	Yes	Yes	No	Yes	Yes	No
SO ₂ , NO ₂ , O ₃ with passive sampler	Yes	Yes	Yes	Yes	Yes	Yes	Yes	Yes
SO ₂ , NO ₂ with active method	No	Yes	Yes	Yes	No	Yes	No	No
pH (rain water)	Yes	Yes	No	Yes	Yes	Yes	Yes	Yes
EC	Yes	Yes	No	Yes	Yes	Yes	Yes	Yes
Rain Chemistry	Yes	No	Yes	Yes	Yes	Yes	No	Yes
Met data	Yes	No	Yes	Yes	No	No	Yes	No





Result of the Data under Phase III

General comments

- > All the countries reported the results of ambient air sampling using diffuse/passive samplers
- > In many cases the samplers are sent very late to IVL or incorrect labeling
- ➤ However, most of the countries seem to have become more familiar/comfortable with the entire monitoring procedure particularly since 2007 when most of the countries became regular in carrying out the sampling and reporting the result as per the required protocol
- > Only four countries India, Iran, Nepal and Pakistan have reported the HVS data
- > Only Bangladesh, Maldives, Nepal and Sri Lanka have measured all the cations and anions in the wet only samplers (50%)
- ➤ The results indicates that most of the countries are as yet in the process of strengthening their monitoring and analytical capabilities.





QA/QC and Data Quality under Phase III

No data is better than Data of Unknown or Bad Quality

Technical Manual

Volume 1: Introduction to the Malé Network monitoring programme

Volume 2: Basic concepts

Volume 3: Instruments and analytical methods for the field

Volume 4: Instruments and analytical methods for the laboratory

Volume 5: Data reporting procedure and format

Volume 6: Quality assessment and quality control

Standard operating manual





QA/QC and Data Quality under Phase III

No data is better than Data of Unknown or Bad Quality

	Primary vols required	Secondary vols required
Field data collectors	3, 5	1, 2, 6
Laboratory scientists	4, 5, 6	1, 2
NIA managers	1, 5, 6	2, 3, 4

Second attempt of Inter-laboratory comparison

- India

Remaining countries need to

-Pakistan

send sample analysis report


by Aug 2008

-- Nepal






Monitoring Data Analysis



Need your comments on Data analysis report by 31st August



Male' Declaration Website

http://www.rrcap.unep.org/male/





Monitoring under Phase III

THANK YOU

